

Configurable Shopping Cart for Magento

User Guide

version 1.0

created by "IToris"

IToris

Table of contents

1.	Introduction	3
1.1.	Purpose.....	3
2.	Installation and License.....	3
2.1.	System Requirements	3
2.2.	Installation.....	3
2.3.	License	3
3.	How to Use.....	4
3.1.	Main Settings.....	4
3.2.	Languages' Settings.....	4
3.3.	Front-end. Configurable Shopping Cart	4
3.3.1.	Simple Products.....	4
3.3.2.	Configurable Products	5
3.3.3.	Products with Custom Options.....	5
3.3.4.	Bundle Products	6

1. Introduction

1.1. Purpose

This document is a **User Guide** for **Configurable Shopping Cart extension for Magento**. It describes how work with the extension.

This Magento module simplifies any changes your customers need to make in the shopping cart as it allows to edit and re-configure the products in the cart directly.

2. Installation and License

2.1. System Requirements

The extension works under Magento from 1.4.x and higher.

The extension works with Apache 1.3.x and higher, PHP 5, Linux or IIS.

The extension's correct work is guaranteed with the following browsers:

- IE7, IE8, IE9
- FireFox 4.x, 5.x
- Google Chrome 15.x
- Safari 5.x

The correct work with other Magento versions, other browsers and Apache/PHP versions is not guaranteed.

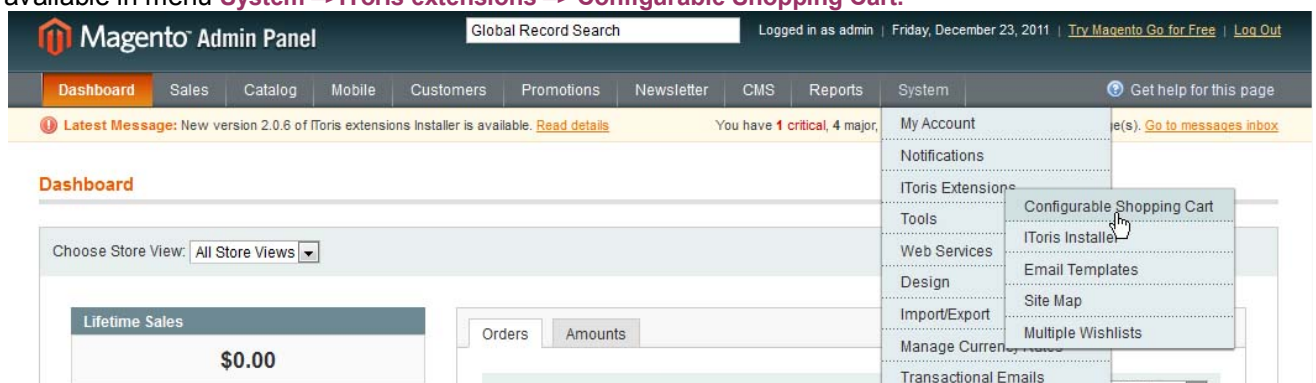
2.2. Installation

All our Magento extensions and templates are installed via **IToris Installer**.

Download **IToris Installer** from here <http://www.itoris.com/itoris-magento-installer.html> and un-pack to the root of your website. It will then appear in menu **System → IToris extensions → IToris Installer**.

Open it and you will see all our Magento Extensions and Templates, both installed and available. You can install, update and un-install them with one click now.

Find **Configurable Shopping Cart** in the list of extensions and press **Install** button. It will ask for the license key that you will receive after the purchase. Enter the key and submit. The extension will be installed. It will be available in menu **System → IToris extensions → Configurable Shopping Cart**.



2.3. License

Configurable Shopping Cart extension is website-dependent. By 'website' here we understand the website in Magento terms. Under one Magento installation one license key of the extension can activate all stores/storeviews. within one website.

If your configuration has several Magento websites - a separate license will be required for each.

You can switch the license from one website to another – login to <http://www.itoris.com> using the credentials you will receive after the purchase. Go to **My Downloads** area, find your key there and reset it from the current website. Then use it again to activate another website.

The license also includes free life-time updates for the extension.

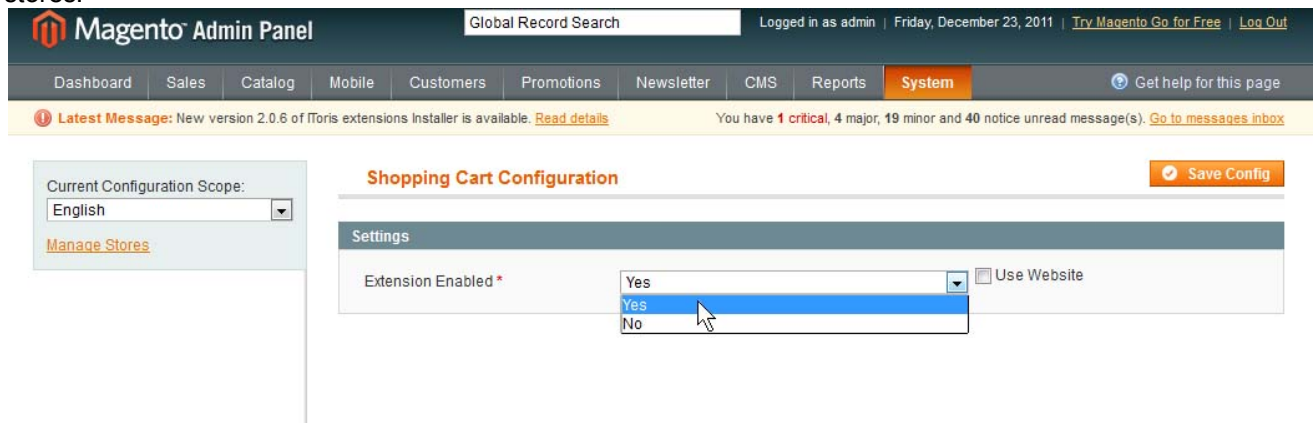
3. How to Use

3.1. Main Settings

Install **Configurable Shopping Cart** and open it in admin area (**System → IToris extensions → Configurable Shopping Cart**). You will see Settings area.

To activate the extension on your website select 'Enabled' = **Yes**.

You can enable the extension for the selected stores only. To do it please select a store on the left. Uncheck 'Use Website' setting and select the setting for this store individually. Repeat the same for the rest of the stores.



3.2. Languages' Settings

Different languages can be used for different stores in the module. By defaults the module is provided in English.

To translate it for stores please open **app/locale/en_En** in your Magento and find **Itoris_ConfigShopCart.csv** file there.

Copy the file to the locale you need and open the copy for editing.

The file will contain each phrase twice. Translate the second part of each phrase and save the changes.

3.3. Front-end. Configurable Shopping Cart

As soon as the extension has been activated, it will substitute default Magento shopping cart for the selected stores.

When customers now open shopping cart, they see ability to configure their selections directly inside the cart.

Once all options and configurations have been re-selected, customers press Update Shopping Cart button to apply all changes.

3.3.1. Simple Products

For simple products no significant difference will be visible.

3.3.2. Configurable Products

Configurable Products now will provide ability to reselect all their available options directly in the shopping cart.

The screenshot shows a shopping cart interface with a dark blue header containing 'Furniture', 'Electronics', and 'Apparel'. The main area is titled 'Shopping Cart' and features a 'Proceed to Checkout' button. A table lists the product 'CN Clogs Beach/Garden Clog' with a unit price of \$16.99, a quantity of 1, and a subtotal of \$16.99. Below the table, the product image is shown alongside its options: 'Gender*' (set to 'Mens') and 'Shoe Size*' (set to '10 +\$1.00'). A red asterisk indicates that these fields are required.

Reselection will also update the product's price on-the-fly.

This screenshot shows the same shopping cart after the 'Shoe Size*' option has been changed from '10 +\$1.00' to '12 +\$3.00'. The unit price has updated to \$18.99, and the subtotal is now \$18.99. The 'Gender*' option remains 'Mens'.

3.3.3. Products with Custom Options

Custom options will also become selectable. They will change the total price of the product on-the-fly when options are re-selected.

In case a product has both configurable and custom options, they will be divided into two columns.



The screenshot shows a shopping cart for 'Coalesce: Functioning On Impatience T-Shirt'. The product is listed with a unit price of \$41.00, a quantity of 1, and a subtotal of \$41.00. The product image is shown on the left. Below the image, the options are divided into two columns. The 'Options:' column includes 'Size*' (set to 'Medium'). The 'Custom options:' column includes 'Label* +\$3.00' (with a text input field containing 'label') and 'Upload image* +\$23.00' (with a link to 'shirts.jpg' and a '(remove)' link). A red asterisk indicates that these fields are required. At the bottom of the cart, there are 'Continue Shopping' and 'Update Shopping Cart' buttons.

If there is upload functionality among custom options - the link to the uploaded file will be displayed as well as ability to remove it. Once the file is removed, there will appear ability to upload a new file.

Furniture
Electronics
Apparel

Shopping Cart

Proceed to Checkout

	Product Name	Unit Price	Qty	Subtotal	
	Coalesce: Functioning On Impatience T-Shirt Options: Size* <input type="text" value="Medium"/>	\$18.00	<input type="text" value="1"/>	\$18.00	
Custom options: *required fields Label* +\$3.00 <input type="text" value="label"/> Upload image* +\$23.00 <input type="text"/> <input type="button" value="Browse..."/>					

Continue Shopping
Update Shopping Cart


3.3.4.Bundle Products

Bundle Products will display all their selections and options in the shopping cart as well. As with the rest of complex products, customers will be able to re-select the options directly in the cart, which will immediately update the price.

Furniture
Electronics
Apparel

Shopping Cart

Proceed to Checkout

	Product Name	Unit Price	Qty	Subtotal	
	Gaming Computer Case* <input checked="" type="radio"/> NZXT Lexa Silver Aluminum ATX Mid-Tower Case (Default) CPU* <input type="radio"/> Intel Core 2 Extreme QX9775 3.20GHz Retail+\$700.00 <input checked="" type="radio"/> Intel C2D E8400 3.0GHz Retail+\$200.00 <input type="radio"/> AMD A64 X2 3800+ 2.0GHz OEM+\$100.00 <input type="radio"/> AMD Phenom X4 9850 Black Ed. 2.50GHz Retail RAM* <input checked="" type="radio"/> Crucial 512MB PC4200 DDR2 533MHz Memory <input type="radio"/> Crucial 1GB PC4200 DDR2 533MHz Memory+\$75.00 <input type="radio"/> Crucial 2GB PC4200 DDR2 533MHz Memory+\$150.00 Hard Drive* <input checked="" type="checkbox"/> Western Digital - 1TB HD - 7200RPM+\$250.00 <input type="checkbox"/> Seagate 500GB HD - 5400RPM Peripherals <input type="checkbox"/> Logitech diNovo Edge Keyboard+\$199.00 <input checked="" type="checkbox"/> Logitech Cordless Optical Trackman+\$50.00 <input type="checkbox"/> Microsoft Wireless Optical Mouse 5000	\$5499.95	<input type="text" value="1"/>	\$5499.95	